# THE TRILNGLE

SHAFTESBURY ROAD CAMBRIDGE CB2 8EA



6,071 - 56,865 SQ FT BEST IN CLASS OFFICES TO LET

## THE OVERVIEW

DESIGNED BY AWARD-WINNING ERIC PARRY ARCHITECTS, THE TRIANGLE IS A LANDMARK CAMBRIDGE BUILDING.

Completed in 2018, it features a series of connected buildings arranged around landscaped outdoor spaces and is conveniently located less than a 10-minute walk from Cambridge train station.

The 4th floor offers 6,071 sq ft to 56,865 sq ft of newly refurbished CAT A space in a flexible and innovative work environment.



**Building exterior** 

#### SUMMARY SPECIFICATION



24 hour access & security



Car parking on site



2.72-3.3m floor to ceiling height



Surrounded by green spaces



Targeting EPC B+ Rating



Raised floors



Chilled beam heating & cooling



Excellent natural light & ventilation



Cycle parking & shower facilities



DEC A Rating



## THE SPACE


### THE IMPRESSIVE DOUBLE-HEIGHT RECEPTION PROVIDES A WARM WELCOME.

Landscaped courtyard gardens offer the ideal spaces to relax and recharge, promoting tenant wellbeing.

The available 4th floor workspace will be refurbished to deliver a blank canvas ready for an occupier to make their own, with the flexibility of being taken as a whole or split.

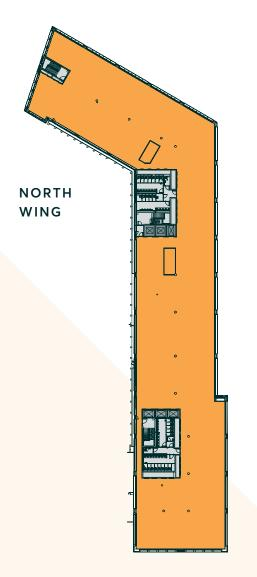
It features an abundance of natural light, high ceilings, and 360° views across Cambridge.

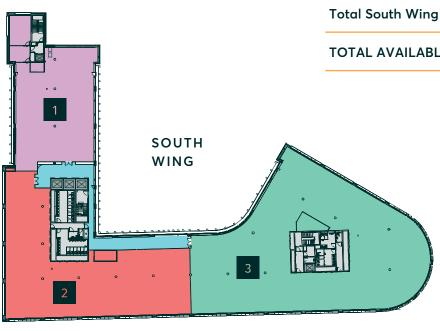




#### FOURTH FLOOR - 56,865 SQ FT / 5,297 SQ M

#### **ACCOMMODATION**





**SUITE 4TH FLOOR SQ FT** SQ M North Wing 24,746 2,299 6,071 564 9,515 884 South Wing 3 14,972 1,391 Lobby 1,561 145 32,119 2,984 TOTAL AVAILABLE OFFICE 56,865 5,283

Core

North Wing

South suite 1

South suite 2
South suite 3
Shared lobby

Floorplans not to scale. For indicative purposes only.

## THE TRIANGLE

LOCATED IN THE HEART OF CAMBRIDGE, ONE OF THE WORLD'S MOST SUCCESSFUL LIFE SCIENCES, TECHNOLOGY AND ACADEMIC CLUSTERS.

Cambridge is a city with a vibrant food and drink scene, rich in history and steeped in culture.

It is also part of the globally significant Oxford-to-Cambridge Arc, one of the most dynamic and innovative places in Europe today.

#### THE CAMBRIDGE CLUSTER



turnover from knowledge intensive firms



people work in knowledge intensive firms



local life science companies



businesses born in Cambridge









#### LOCAL OCCUPIERS

SAMSUNG ama

amazon





**SIEMENS** 

**GRAPHCORE** 

Roku

Microsoft





OCR



**Deloitte.** 



Qualcomm

#### TRAVEL CONNECTIONS

**BY RAIL** 



Cambridge North	5 mins
Stanstead Airport	30 mins
London Kings Cross	48 mins
London St Pancras Int.	66 mins
London Liverpool St	72 mins

Journey times in minutes from Cambridge Station. Source: National Rail.

BY BICYCLE



Cambridge City centre 8 mins

Cambridge North 18 mins

Journey times in minutes from The Triangle. Source: Google Maps.

BY FOOT



Cambridge Station 9 mins

Cambridge City centre 30 mins

Journey times in minutes from The Triangle. Source: Google Maps.

